Red Carpet

BY SUITE 1500






Super Star Quilt Design: **Heidi Pridemore**

Quilt Size: **63" x 72"**

andoverfabrics.com













Free Pattern Download Available

1384 Broadway New York, NY 10018 Tel. (800) 223-5678 • andoverfabrics.com

Super Star





Quilt finished 63" x 72"

Who doesn't want to be among the stars and walk down the red carpet during awards season? With our ultra-exclusve Red Carpet collection, now you can be the sewing star you've always dreamed of. We've even confiscated cameras from the paparazzi so you can focus on making, and not dodging flashbulbs!

Cutting Directions

Note: Read assembly directions before cutting patches. Borders are cut to exact length required plus ¼" seam allowance. WOF designates the width of fabric from selvedge to selvedge (approximately 42" wide).

Fabric A	Cut (2) $12 \frac{1}{2}$ " x WOF strips. Sub-cut strips into (6) $8 \frac{1}{2}$ " x $12 \frac{1}{2}$ " strips.
Fabric B	Cut (1) 12 $\frac{1}{2}$ " x WOF strip. Sub-cut strips into (4) 8 $\frac{1}{2}$ " x 12 $\frac{1}{2}$ " strips.
Fabric C	Cut (2) $12\frac{1}{2}$ " x WOF strips. Sub-cut strips into (6) $8\frac{1}{2}$ " x $12\frac{1}{2}$ " strips.
Fabric D	Cut (1) $12 \frac{1}{2}$ " x WOF strip. Sub-cut strip into (4) $8 \frac{1}{2}$ " x $12 \frac{1}{2}$ " strips.
Fabric E	Cut (4) 3 ½" x WOF strips. Sew the strips together, end to end with diagonal seams, and cut (2) 3 ½" x 66 ½" strips. Cut (4) 3 ½" x WOF strips. Sew the

Fabric F	Cut (10) 1 ½" x 64 ½" strips from the		
	length of fabric (LOF).		
	Cut (2) $1\frac{1}{2}$ " x 57 $\frac{1}{2}$ " LOF strips.		

Cut (2) $1\frac{1}{2}$ x $8\frac{7}{2}$ LOF strips. Cut (16) $1\frac{1}{2}$ " x $8\frac{1}{2}$ " strips from the remaining fabric.

strips together, end to end with

diagonal seams, and cut

(2) $3\frac{1}{2}$ " x $63\frac{1}{2}$ " strips.

Fabric G Cut (5) 3 ½" x 64 ½" LOF strips.

Binding Cut (7) 2 ½" x WOF strips.

Backing Cut (2) 71" x WOF strips. Sew the strips together and trim to make

(1) 71" x 80" backing.

Fabric Requirements

Quilt		Yardage	Fabric
Fabric A	blocks	$\frac{7}{8}$ yard	7889-MK
Fabric B	blocks	$\frac{1}{2}$ yard	7890-MK
Fabric C	blocks	$\frac{7}{8}$ yard	7889-ML
Fabric D	blocks	$\frac{1}{2}$ yard	7890-ML
Fabric E	border	1 yard	7891-MR
Fabric F	sashing	2 yards	1867-K2
Fabric G	columns	2 yards	1867-C3
Binding		$\frac{2}{3}$ yard	7891-MK
Backing		4 yards	7891-MLB

Making the Quilt

Quilt Top Assembly:

(Refer to the Quilt Layout when assembling the quilt top.)

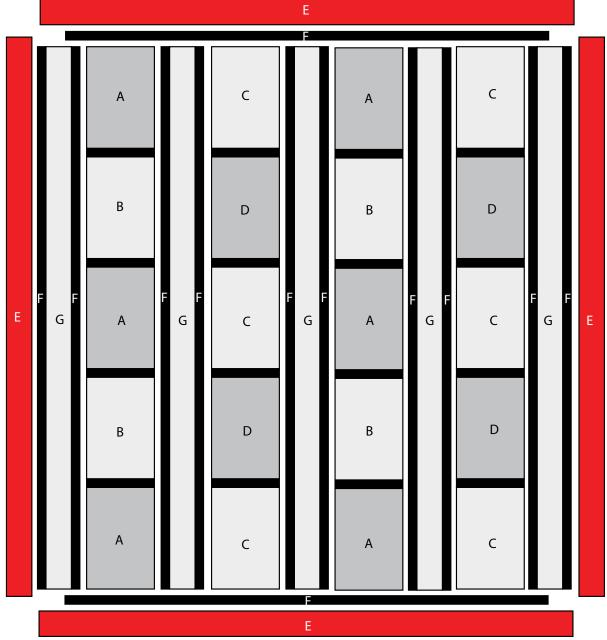
- Sew (4) 1 ½" x 8 ½" Fabric F strips, (3) 8 ½" x 12 ½" Fabric A strips and (2) 8 ½" x 12 ½" Fabric B strips together to make one AB column. Repeat to make a second AB column.
- Sew (4) 1 ½" x 8 ½" Fabric F strips, (3) 8 ½" x 12 ½"

 Fabric C strips and (2) 8 ½" x 12 ½" Fabric D strips together to make one CD column. Repeat to make a second CD column.
- Sew (1) $1\frac{1}{2}$ " x $64\frac{1}{2}$ " Fabric F strip to each side of (1) $3\frac{1}{2}$ " x $64\frac{1}{2}$ " Fabric G strip to make (1) FG column. Repeat to make (5) FG columns total.
- Sew the (5) FG columns, (2) AB columns and (2) CD columns together to make the quilt top.
- Sew (1) $1\frac{1}{2}$ " x 57 $\frac{1}{2}$ " Fabric F strip to the top and to the bottom of the quilt top.
- 6. Sew (1) 3 ½" x 66 ½" Fabric E strip to each side of the quilt top. Sew (1) 3 ½" x 63 ½" Fabric E strip to the top and to the bottom of the quilt top.

Super Star

Finishing the Quilt

- 7. Layer and quilt as desired.
- 8. Sew the (7) 2 ½" x WOF binding strips together, end to end with a 45-degree seams, to make the binding. Fold this long strip in half lengthwise with wrong sides together and press.
- **9.** Bind as desired.



Quilt Layout

Red Carpet

BY SUITE 1500





Blend with fabrics from **Dimples** by Andover Fabrics

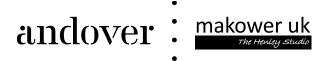




About Our Fabrics

A recognized leader in the quilting industry, Andover Fabrics features designs by a wide variety of talented fabric artists. Catering to the tastes of creative and dedicated quilters, Andover has a style for every look — authentic reproductions, romantic florals, exotic Orientals, ethnic influence, whimsical, funky, playful or basic. Collections are supported with "free-to-use" patterns on their website.

Fabrics shown are 25% of actual size.



Free Pattern Download Available

1384 Broadway New York, NY 10018 Tel. (800) 223-5678 • andoverfabrics.com